IT DEPARTMENT

User manual Outlook Set Up

IIIII

Ŧ

山

User manual

A guide on how to install and set up Outlook on a smart phone

© IT Department at the IT University of Copenhagen Rued Langgaards Vej 7 2300 Copenhagen S

All rights reserved.







Download the app

1.1

Search for the Outlook application and download it for your device.

Android: Play Store iPhone: App Store





Set up account

2.1

Open the application to get started.

Add Account	?
Enter your work or personal email address.	
Email Address	
Add Account	
Privacy & Cookies	
	Enter your work or personal email address. Email Address Add Account

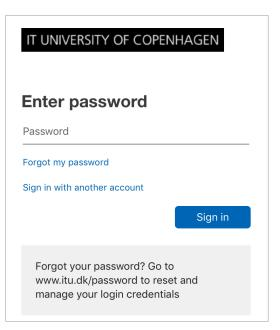
2.2

Insert your ITU username and remember the @itu.dk.

Click "Add Account".

\langle		Add Accour	nt		?
	Enter	your work or p email address		al	
use	rname@	0itu.dk			
		Add Accoun	t		
		Privacy & Cookie	IS		
@hotm	nail.com	@gmail.com	m) (@outloc	k.com

You will be recognised as having an ITU account, and be led to this screen.

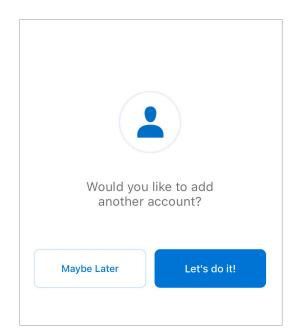


Enter your password and click "Sign in".

2.4

Enter password		
••••••	•••	
Forgot my password		
Sign in with another	account	
	Sign in	

If you wish to set up another account you can do so, else click "Maybe Later" to finish your set up.



IT DEPARTMENT

IT University of Copenhagen Rued Langgaards Vej 7 2300 Copenhagen S

> Opening hours: Monday - Friday 10 AM to 13 PM Wing 2C

> > it@itu.dk